Ontology-based Systems Engineering – The Smart Way of Realizing Complex Systems

Dr. Ralf Bogusch Airbus Defence and Space IC3K 2015, Lisbon, 12-14 November 2015



Detect and Protect

Objective of this Talk

Clarify the Need of Knowledge for Better Systems Engineering

From ancient Roman times ...

- Systems engineering has been practiced for centuries.
- This is demonstrated by complex constructions involving hundreds and thousands of specialists.

To today's digital world...

- A world of accelerating digital change with
- exponential growth of data, information and knowledge, and
- increasing complexity of smart products.



Colosseum in Rome, 72-80 A.D.



Aqueduct of Segovia, 98-117 A.D.

Outline

Digital transformation

How technology shapes the way of working

Model-based Systems Engineering

From documents to shared models

Linked Systems Engineering Data

Make systems engineering data easily accessible

Ontology-Based Systems Engineering

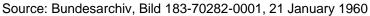
Towards a knowledge perspective of systems engineering

Conclusions

The Analogue World in the 1960s Drawing Boards Play an Important Role in Engineering

Engineers working with drawing boards.







Sud Aviation SE 210 Caravelle, 1960 – Most successful European first-generation jet airliner



Fiat 500, 1960 – Considered as one of the first city cars

Emerging Digitalization – In the 1980s Engineers Works Document-Centric

This was where the idea of a paperless office was born ...

This document and its content is the property of Airbus Defence and Space. It shall not be communicated to any third party without the owner's written consent | [Airbus Defence and Space Company

All rights

name].



Source: Airbus Defence and Space



Airbus A320, 1988 – first civil aircraft with digital fly-by-wire flight control



Ford Scorpio, 1985 – first car with electronic antilock braking system (ABS) as a standard feature

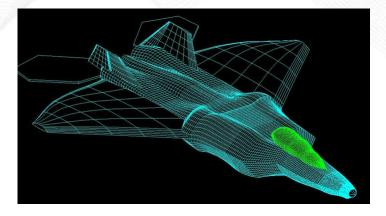
Emerging Digitalization – In the 1990s

Breakthrough of Computer-aided Technologies

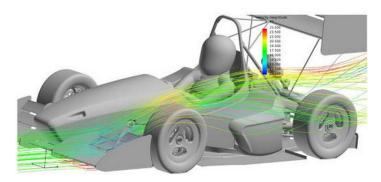
- Routine use of computer models to aid in the creation, analysis, or optimization of detailed design: fluid dynamics, structural mechanics, and multi-physics.
- But revolutions take time: real breakthrough was only in late 1990s.



Source: http://www.glewengineering.com/



Lockheed Martin F-22 Raptor, 1996, new materials like titanium and composites make up 80% of the structure by weight



Optimization of aerodynamics for a Formula 1 race car using a CFD (Computational Fluid Dynamics) model

Emerging Digitalization – Beginning of 2000

Concurrent Design Facilities


- Concurrent Design Facilities (CDF) are ESA's main assessment centre for future space missions.
- From isolated models to interlinked PCs.



Source: European Space Agency (ESA)



ExoMars phase B preparation accomplished by CDF in 2004



Near Earth Objects (NEO) study completed by CDF in 2005.


and

document and its content is the property of Airbus Defence and Space. all not be communicated to any third party without the owner's written consent [[Airbus Defence

Emerging Digitalization – Today

Virtual Product Development

Virtual prototyping, inspired by the gaming industry, turns engineers and technicians into avatars and puts them inside their designs, allowing them to explore their creations in an active, hands-on way.



Lockheed Martin, 2015 - Collaborative Human Immersive Laboratory (CHIL)



Lockheed Martin F-35 Joint Strike Fighter, design changes supported by immersive engineering



Ford, 2015 - Ford's Immersive Vehicle Environment (FIVE)

Emerging Digitalization – Today

Additive Layer Manufacturing (ALM)

- Additive Layer Manufacturing (ALM), also known as 3D printing, results in parts with 30% to 55% less weight while reducing raw material used by 90%.
- The aircraft of the future will be composed of complex parts printed using ALM.



Airbus A350 XWB, 2015 - more than 1000 parts are 3D printed replacing traditionally manufactured parts



Airbus Defence and Space, bracket for mounting antennas on telecommunication satellites



Airbus, A350 XWB bracket produced with 3D printing

Emerging Digitalization – Transition to the Future

Smart Connected Products, Internet of Things and Services

- Smart products are embedded with processors, sensors, software and connectivity that allow data to be exchanged between the product and its environment, manufacturer, user, and other products and systems.
- The data collected from these products can be then analysed to inform decision-making, enable operational efficiencies and continuously improve the performance of the product.

Source: Wikipedia




Apple iPhone, 2007 – popular smart phone

Samsung, 2011 – Smart TV



Mercedes F 015 concept smart car – supporting autonomous driving



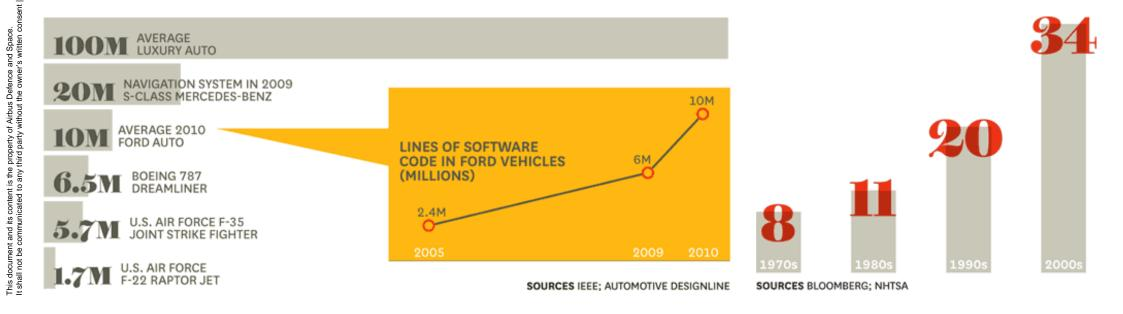
Airbus concept smart plane – supporting smart sky vision 2050

Increasing Product Complexity

Some Figures from the Automotive Industry

- Safety regulations and consumer demand for performance and convenience have led to an exponential spike in cars' software complexity.
- With more computers controlling functions like braking, annual vehicle recalls related to electrical systems have quadrupled in the U.S. since the 1970s.
- Recalls will continue to increase right along with complexity as an evidence of the burdens of complexity.

Source: Havard Business Review, 2010



Outline

Digital transformation

How technology shapes the way of working

Model-based Systems Engineering

From documents to shared models

Linked Systems Engineering Data

Make systems engineering data easily accessible

Ontology-Based Systems Engineering

Towards a knowledge perspective of systems engineering

Conclusions

Importance of Systems Engineering Definition from INCOSE

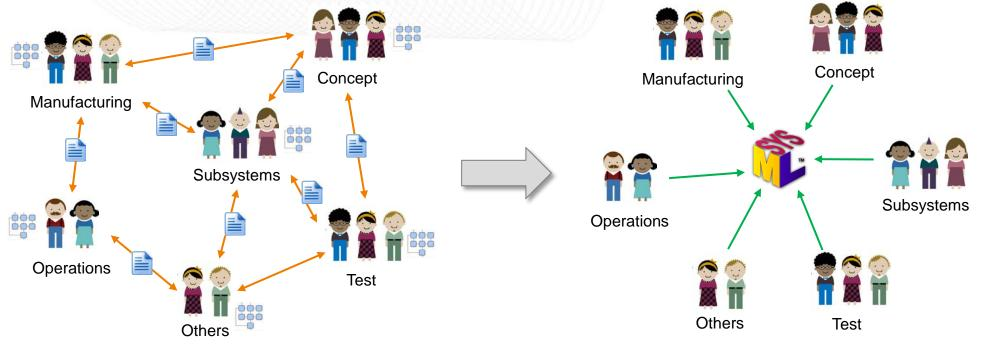
- Systems Engineering is an interdisciplinary approach and means to enable the realization of successful systems.
- It focuses on **defining customer needs** and required functionality early in the development cycle, **documenting requirements**, then proceeding with **design synthesis** and **system validation** while considering the **complete problem** including operations, cost and schedule, performance, training and support, test, manufacturing and disposal.
- It **integrates all the disciplines** and specialty groups into a team effort forming a **structured development process** that proceeds **from concept to production to operation**.
- It considers both the business and the technical needs of all customers with the goal of providing a quality product that meets the user needs.

Source: http://www.incose.org/AboutSE/WhatIsSE

Model-based Systems Engineering

From Documents to Shared Models

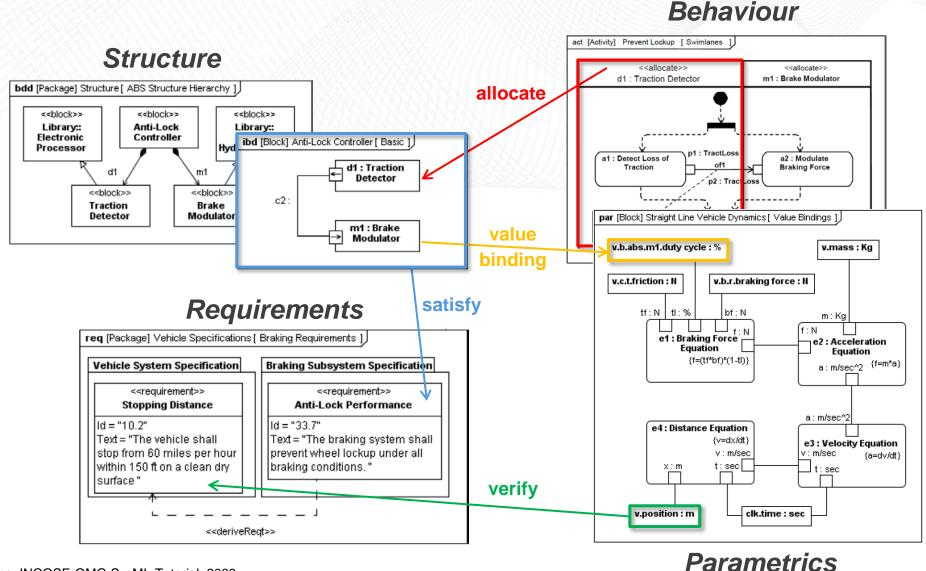
Model-based systems engineering (MBSE) is the *application of modelling* to support system requirements, design, analysis, verification and validation activities beginning in the conceptual design phase and continuing throughout development and later life cycle phases.



Shared system model with multiple views, and connected to discipline models.

SysML Model of Anti-lock Braking System

A Simple Example



Source: INCOSE-OMG SysML Tutorial, 2009

All rights

Does Model-based Systems Engineering Help?

It Delivers at Least Some Benefits

Shared understanding of system requirements and design

- Validation of requirements.
- Common basis for analysis and design.

Assists in managing complex system development

- Separation of concerns via multiple views of integrated model.
- Supports traceability through hierarchical system models.
- Facilitates impact analysis of requirements and design changes.

Improved design quality

- Reduced errors and ambiguity.
- More complete representation.

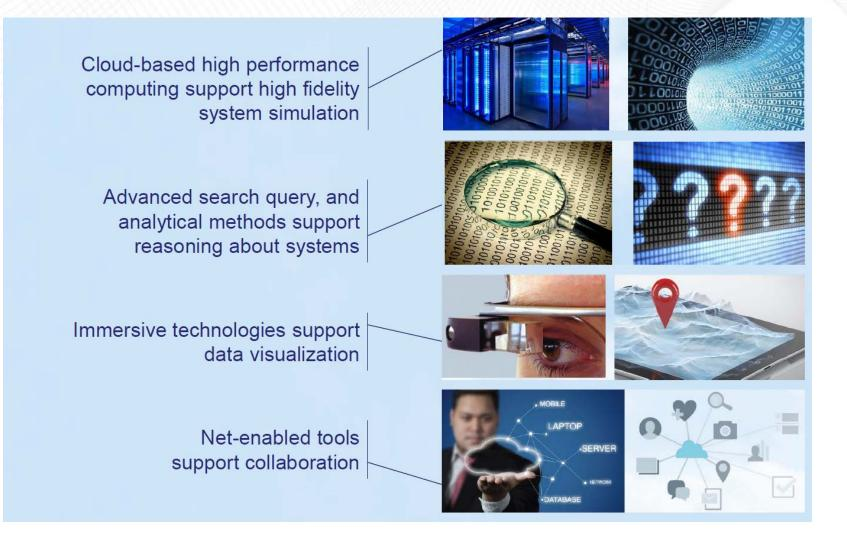
Source: INCOSE-OMG SysML Tutorial, 2009

BUT ...

Model-based Systems Engineering still lacks maturity like CAD in the early years!

Next Generation Systems Engineering

Work with Information and Knowledge



Source: INCOSE SE Vision 2025

All rights

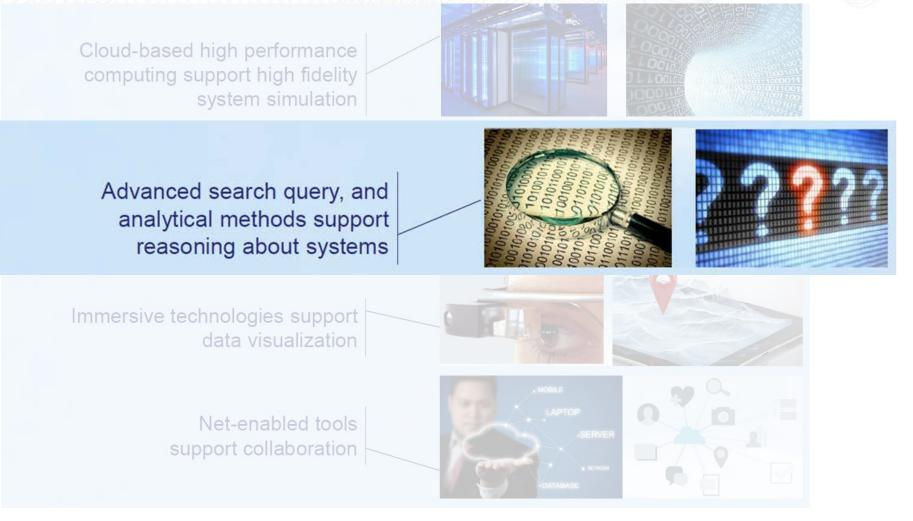
namel.

and Space Company

This document and its content is the property of Airbus Defence and Space. It shall not be communicated to any third party without the owner's written consent | [Airbus Defence

Next Generation Systems Engineering

Work with Information and Knowledge



Source: INCOSE SE Vision 2025

and Space Comp

property of Airbus Defence and Space. third party without the owner's written consent | [Airbus Defence

This document and its con It shall not be communicate

Outline

Digital transformation

How technology shapes the way of working

Model-based Systems Engineering

From documents to shared models

Linked Systems Engineering Data

Make systems engineering data easily accessible

Ontology-Based Systems Engineering

Towards a knowledge perspective of systems engineering

Conclusions

Linked Data and Semantic Web

Objectives

- Adding machine-readable information to web pages which can be processed by third-party applications.
- Enriching datasets by linking to third-party datasets.
- Provide standards-compliant way for exchanging data.
- Enable cross-dataset queries.

Common data model

- Graph-based: nodes and arcs represent resources, their properties and values.
- Standard format RDF (Resource Description Format) with different serializations: Turtle, JSON, N-Triples, RDF/XML, ...
- Vocabularies provide semantic information about resources, e.g. Dublin Core (DC) for metadata or Simple Knowledge Organization Scheme (SKOS) for terminology.



Tim Berners-Lee: 5* Model

Web of Systems Engineering Data

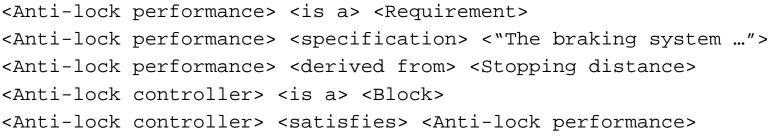
Data Becomes Accessible and Traceable

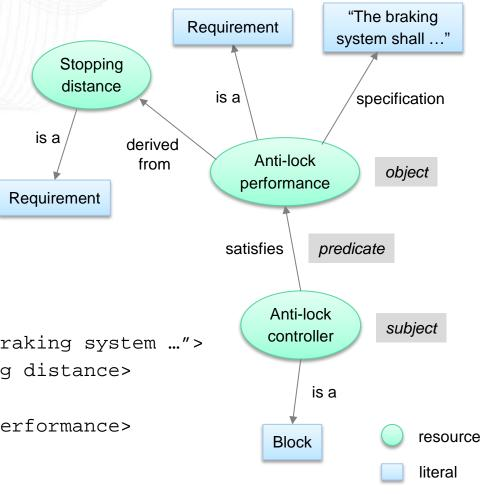
RDF Triples

- RDF makes statements about resources.
- RDF statements express a directed relationship between two resources: subject and object.
- The relationship is called property.
- RDF statements consist of three elements which are called triples:

<subject> <predicate> <object>

Example: informal sample triples





Web of Systems Engineering Data

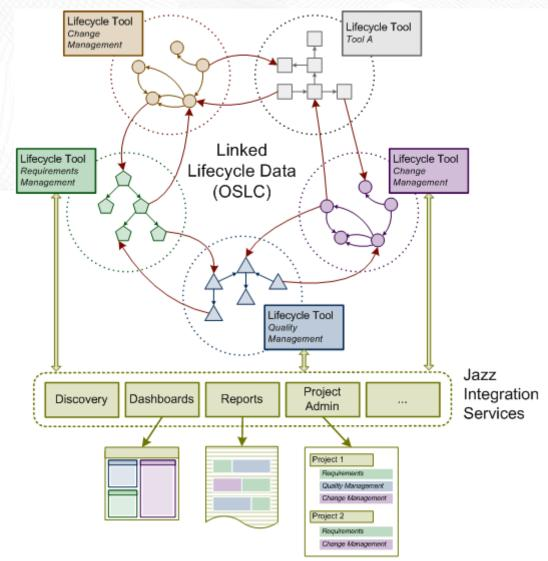
Open Services for Lifecycle Collaboration (OSLC)

Objectives

- An open community building practical specifications for integrating software.
- Specifications support common integration scenarios.
- Specifications are based on HTTP and linked data standards.
- Any resource must be accessible to multiple tools via a URI and RESTful services.

Current specifications

- Requirements Management
- Architecture Management
- Quality Management
- Configuration Management
- Change Management



Source: Open Services Lifecycle Collaboration and IBM's Jazz Platform

Web of Systems Engineering Data

Quantity of Systems Engineering Data

Example: System architecture model of a commercial airplane

Functional architecture:

- ~2.300 functions
- ~10.000 data flows

Physical architecture:

- ~5.266 equipment installations with data interfaces
- ~1.000.000 data parameters
- ~9.490 electrical connections

Total:

- ~ 60.000.000 objects
- ~180.000.000 relationships

Source: Boeing, INCOSE MBSE Working Group, 2014

Advanced Search and Query

Support Analysis Based on Linked Data

Diagramming interface

- Needed for communications with stakeholders
- But impractical for analysing millions of objects and relationships

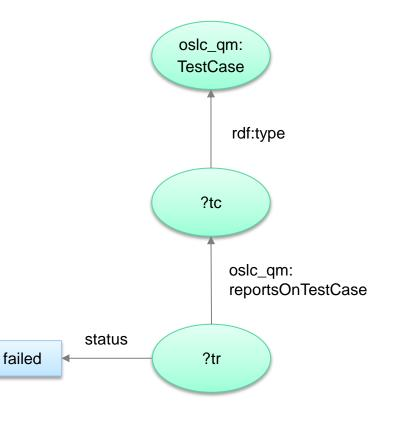
Search and query interface

SPARQL (SPARQL Protocol and RDF Query Language) endpoints provide RDF query capabilities

Example: a simple query that lists all failed test cases

All triples that match the query are joined

```
PREFIX oslc_qm: <http://open-services.net/ns/qm#>
PREFIX dcterms: <http://purl.org/dc/terms/>
PREFIX rdf: <http://www.w3.org/1999/02/22-rdf-syntax-ns#>
SELECT ?tc
WHERE {
    ?tc rdf:type oslc_qm:TestCase .
    ?tr oslc_qm:reportsOnTestCase ?tc ;
        oslc_qm:status "failed"^^xsd:string .
}
```



Traceability and System Views

Navigation through Systems Engineering Data

With the help of SPARQL one can

- Use project views and queries to understand the complex web of data.
- Understand the system structure and relationships.
- Perform requirements tracing and impact analyses.

TA TOON AND AND AND AND ADDRESS OF TAXABLE ADDRESS ADD

Top level Requirements

193 The de-icing system shall provide means for

197. The inflation pressure for boot chambers sh

194 The time to deflate boots shall be less that
 195 The time to inflate boots shall be less that

Solution Attributes

D AREPANE STATUS

R Inflating pressure

Power consumpt

Time to detta

B MODE

O MTDS

MITR

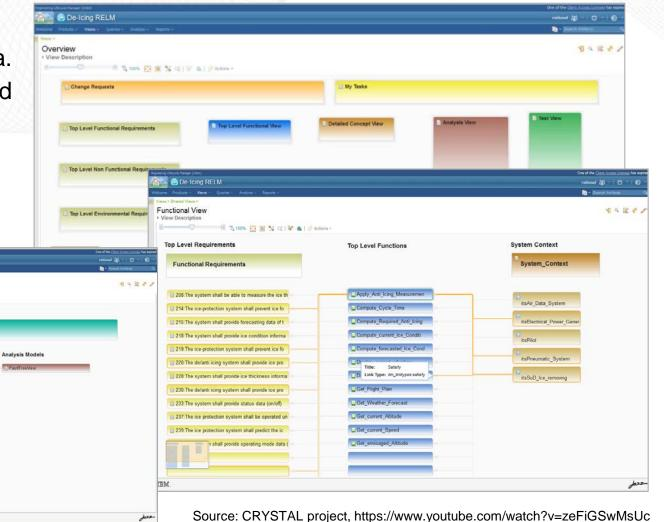
Title:

B AFR AR BLEED HEALTH STATUS

WR_AR_BLEED_STATUS

Non-functional Requirements Refinement view

View Descriptio



TRM

Improved Visualization for Seamless Navigation

Benchmark: Google Maps and Google Earth

Different views

- Map view
- Earth view
- Street view

Horizontal scanning

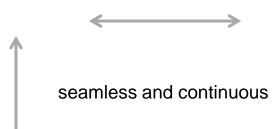
- Connections
- Routes

Vertical scaling

- Scale 1: 100 000
- Scale 1: 10 000
- Scale 1: 1 000







property of Airbus Defence and Space. האויא השודע without the owner's written כי

This document and It shall not be comm

Outline

Digital transformation

How technology shapes the way of working

Model-based Systems Engineering

From documents to shared models

Linked Systems Engineering Data

Make systems engineering data easily accessible

Ontology-Based Systems Engineering

Towards a knowledge perspective of systems engineering

Conclusions

CRYSTAL – Critical sYSTem engineering AcceLeration

Facts

- ARTEMIS Innovation Pilot Project (AIPP)
- 70 partners from aerospace, automotive, rail and health care domain
- Project duration: May 2013 April 2016
- Further information: http://www.crystal-artemis.eu

Objectives

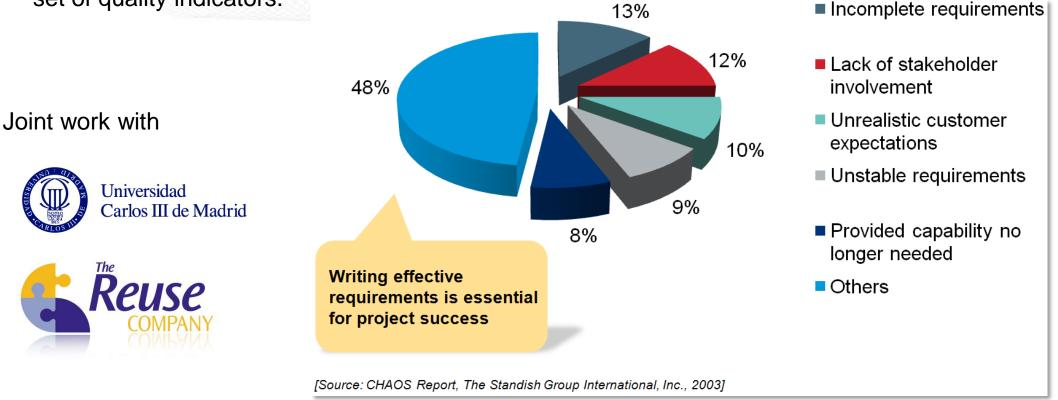
- Drive forward Interoperability Specification (IOS) towards standardization and advance systems engineering through ontologies.
- Allow loosely coupled tools to share and link data based on standardized and open web technologies.
- Cover the whole product lifecycle of embedded systems development and provide ready-for-use industrial tool chains.



its content is t nunicated to an

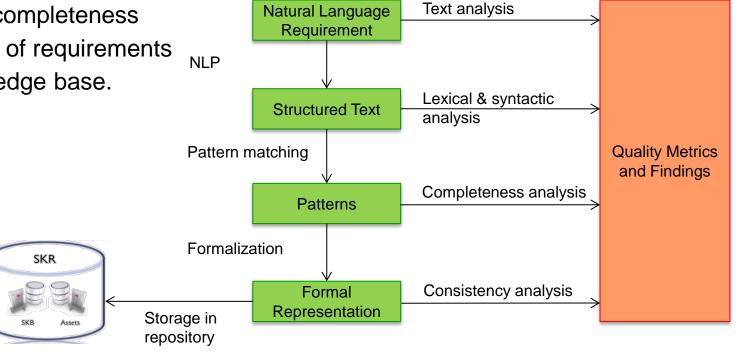
The Requirements Quality Issue

- The quality of requirements has a major impact on schedule, cost and scope of projects.
- Badly written requirements are a well-known source of project failure.
- The quality of requirements shall be assessed through an appropriate and sufficient set of quality indicators.



Approach

- Natural Language Processing (NLP) is a staged process (tokenization, normalization, disambiguation, ...) that transforms requirements into structured text that allows further processing.
- Pattern matching and formalization transforms structured text into knowledge representation structures such as semantic graphs.
- Semantic graphs enable completeness and consistency analyses of requirements against the system knowledge base.



Controlled Vocabulary

Terminology

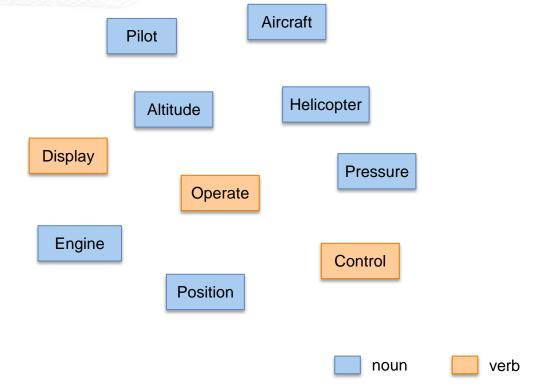
- Concepts are introduced to represent things in the domain with a name and optionally a textual definition.
- All systems engineering processes should use standard terms in requirements, models, test cases, ...

Categories of terms

- Domain-specific terms
- General language terms
- Syntactically relevant terms
- Forbidden terms

Syntactic tags

Noun, verb, adjective, adverb, ...

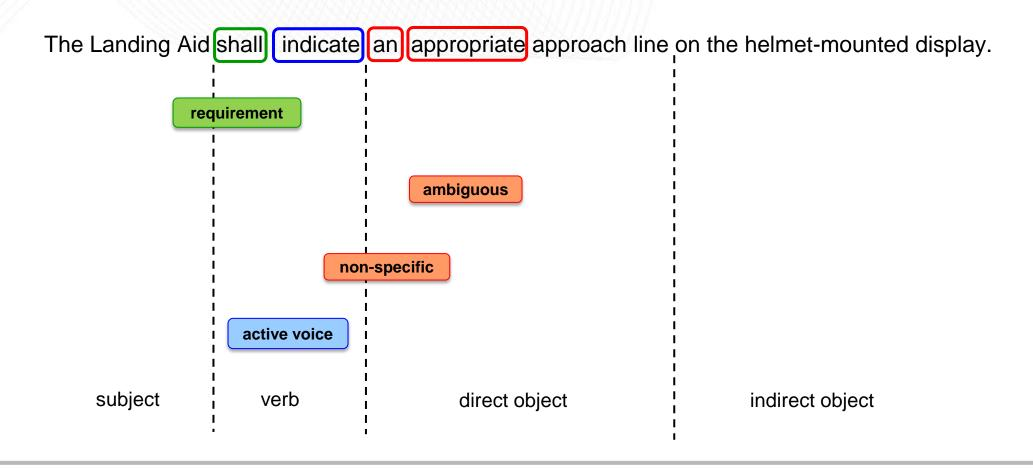


I [Airbus De

property of Airbus Defence and Space. third partv without the owner's written co

Example: Lexical and Syntactic Analysis

- Identify language defects, e.g. passive voice or missing "shall".
- Detect requirements with ambiguous or weak wording.



Conceptual Model

Conceptual models represent knowledge by introducing relationships between concepts in the vocabulary:

- generalization specialization
- whole part
- equivalence
- user-defined associations

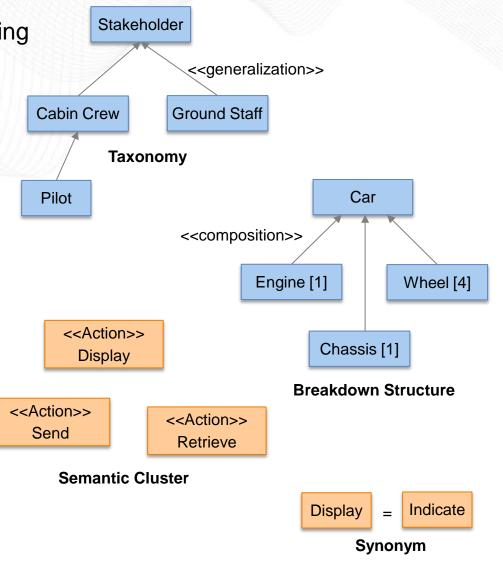
Everything included in the conceptual model is considered as an axiom.

Allows to...

the property of Airbus Defence and Space. ny third party without the owner's written or

This document and its It shall not be communi

- Find similar requirements based on terms organized in taxonomies.
- Check completeness or consistency of requirements against breakdown structures.



Patterns and Formalization

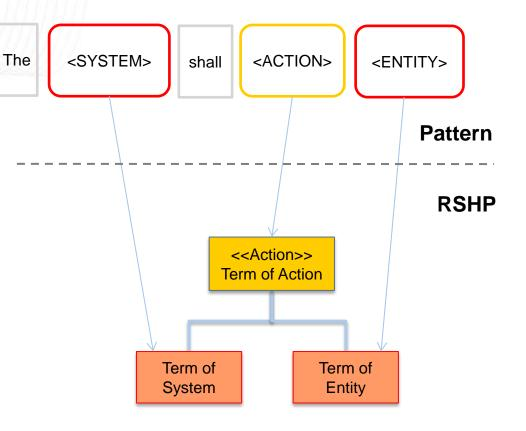
How can we Transform Text into Knowledge Statements?

Pattern constraints

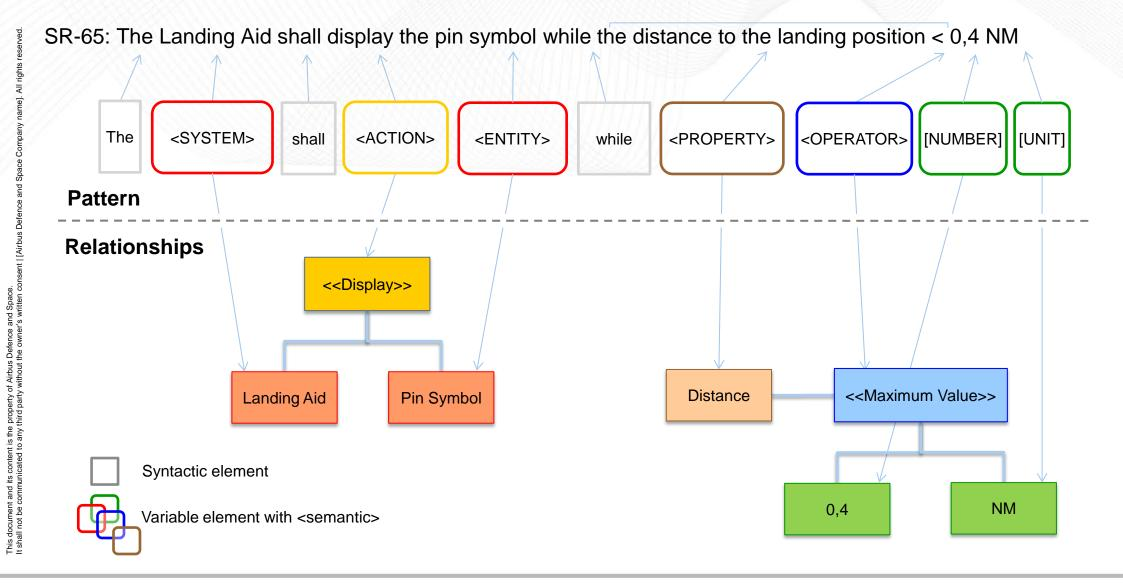
- Patterns are sequential lists of restrictions, e.g. term, semantic cluster, syntactic tag.
- Patterns can be matched from natural language text based on terminology in the conceptual model.
- Patterns establish the rules of writing meaningful knowledge statements of a particular kind.

Formalization: RSHPs and Relationships

- Patterns can produce formal representations of text.
- RSHPs are schemas that will be matched by a text to form a relationship between terms.
- Relationships are knowledge statements that depict a connection between two existing terms.

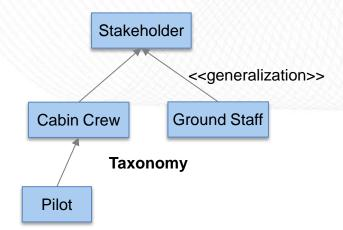


Example: Patterns and Formalization

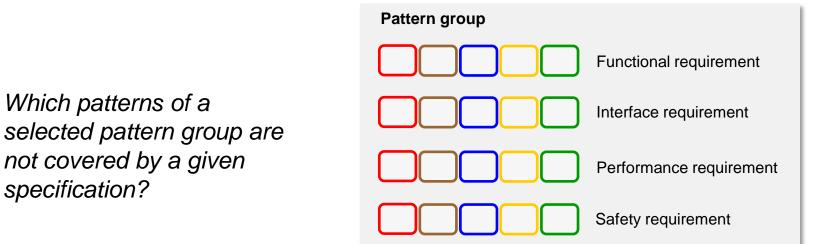


Semantic Analysis: Completeness

Requirement statements can be checked against the conceptual model.



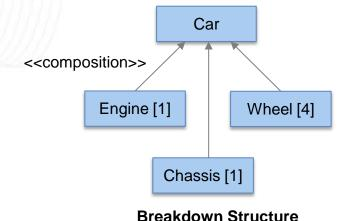
What is the proportion of the selected terms from the terminology that is not covered by a given specification?



Semantic Analysis: Consistency

Requirement statements can be checked against the conceptual model.

Is the specification consistent with the product breakdown structure? No, since the accumulated weight of the parts exceeds the weight of the whole car.



Other examples are:

- Are there any overlapping or contradictory requirements?
- Are the units of measurement used consistently?

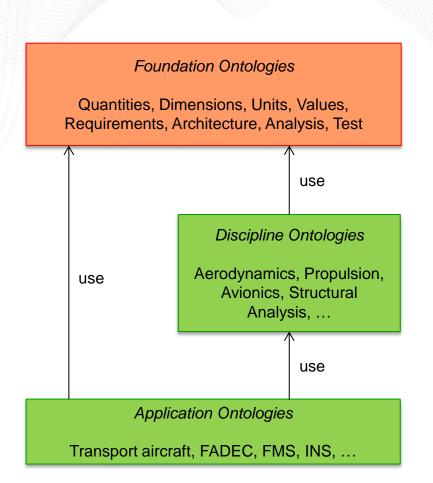
The weight of the car shall be less than 1500 kg. The weight of the engine shall be less than 500 kg. The weight of the chassis shall be less than 1000 kg. The weight of the wheel shall be less than 25 kg.

Specification

Generalization of the Approach

Indexing Systems Engineering Artefacts

- System specifications are often a mix of natural language sentences and semi-formal modelling languages.
- Ontologies help to advance formalization of systems engineering artefacts and resolve ambiguities.
- Based on ontologies, it should be possible to index different kinds of systems engineering artefacts.
- Reasoning services allow to check for consistency and completeness issues, discover missing traces and a lot more...



of Airbus Defence and Space. v without the owner's written co

Outline

Digital transformation

How technology shapes the way of working

Model-based Systems Engineering

From documents to shared models

Linked Systems Engineering Data

Make systems engineering data easily accessible

Ontology-Based Systems Engineering

Towards a knowledge perspective of systems engineering

Conclusions

Conclusions

Challenge

We need to advance systems engineering in order to cope the increasing complexity of products.

Adopt linked data principle

- Systems engineering data must be easily accessible using open, linked data standards.
- Advanced search and query capabilities are indispensable for reporting and analysing data.
- Seamless visualization and navigation through data is vital for accelerating the acceptance.

Introduce ontology-based systems engineering

- Ontologies allow improving the accuracy and expressiveness system specifications.
- Indexing should be made available to both text-based and model-based artefacts.
- Semantic services based on knowledge representations assist in assuring the quality of system specifications.

The growing complexity of products requires the convergence of systems engineering and knowledge engineering techniques.

01

00

Thank you for your attention!

Dr. Ralf Bogusch Airbus Defence and Space GmbH ralf.bogusch@airbus.com



The research leading to these results has received funding from the European Union's Seventh Framework Programme (FP7/2007-2013) for CRYSTAL – Critical System Engineering Acceleration Joint Undertaking under grant agreement n° 332830 and from specific national programs and / or funding authorities.